UNITED المتحدة للأوراق المالية

تقرير التداول اليومي

Daily Report
التقرير اليومي

بورصة فلسطين

8/8/2018

الشركات المنخفضة Declining Stocks	الشركات المرتفعة Advanced Stocks	الشركات المتداولة Companies Traded	مؤشر القدس Al-Quds Index	عدد الصفقات Number of Trades	قيمة الأسهم المتداولة Value of Traded Shares (USD)	عدد الأسهم المتداولة Number of Traded Shares
3	8	17	▲ 546.70 (0.42%)	170	656,006	379,091

News and Disclosures

The overall Producer Price Index (PPI) for Palestine with its base month (December 2015 = 100) reached 103.94 in May 2018, as it increased by 0.37% compared to April 2018. Producer Price Index for locally consumed products (December 2015 = 100) reached 104.38 in May 2018, which indicates an increase by 0.40% compared to April 2018. Producer Price Index for local exported products (December 2015 = 100) reached 100.03 in May 2018, which indicates an increase by 0.10% compared to April 2018.

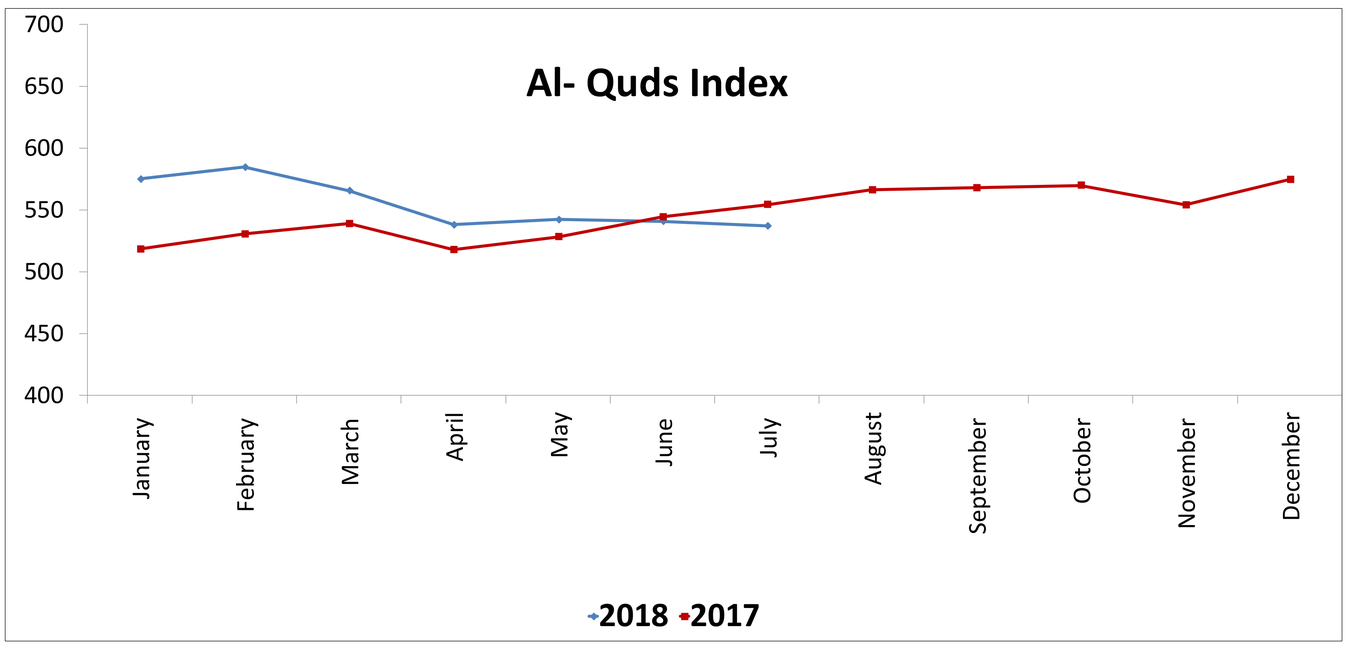

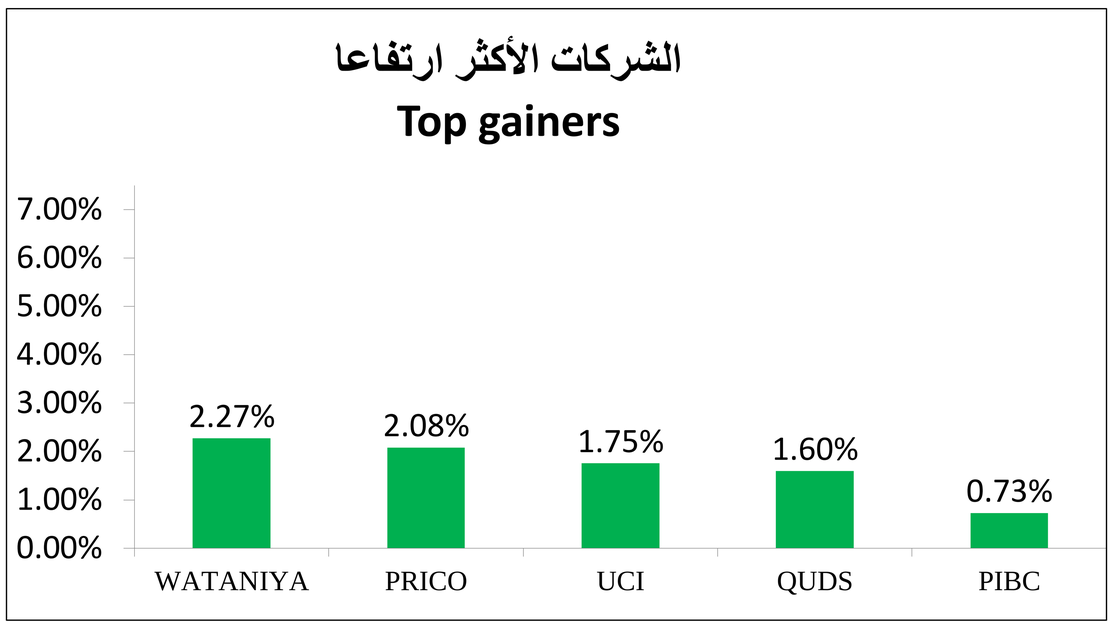

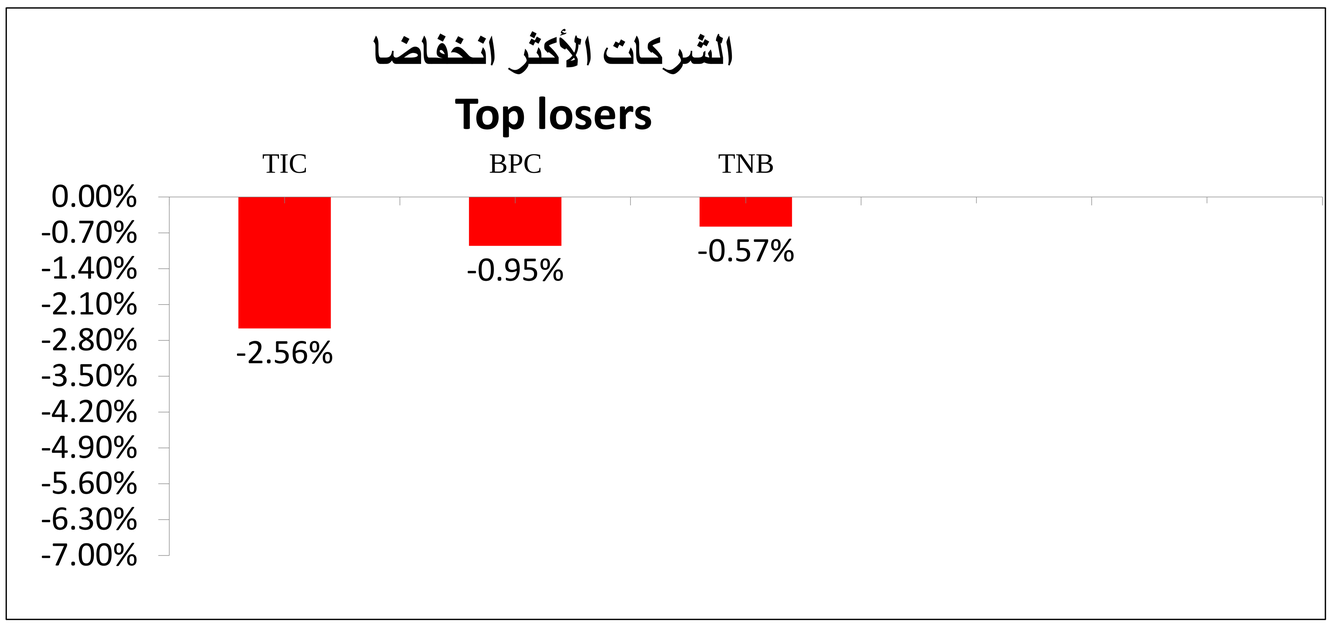

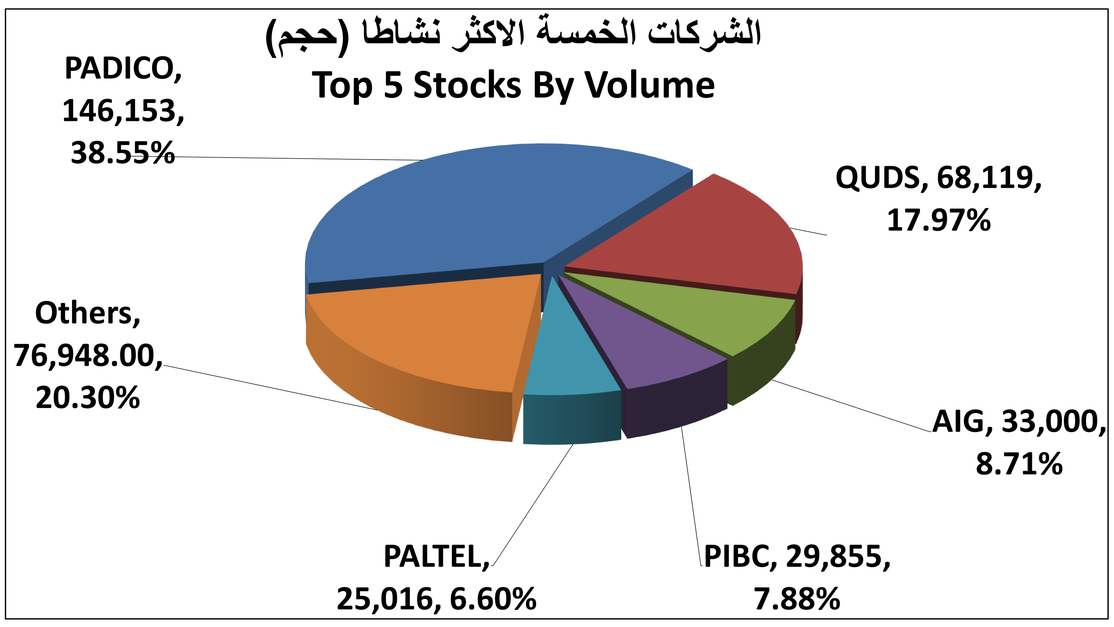

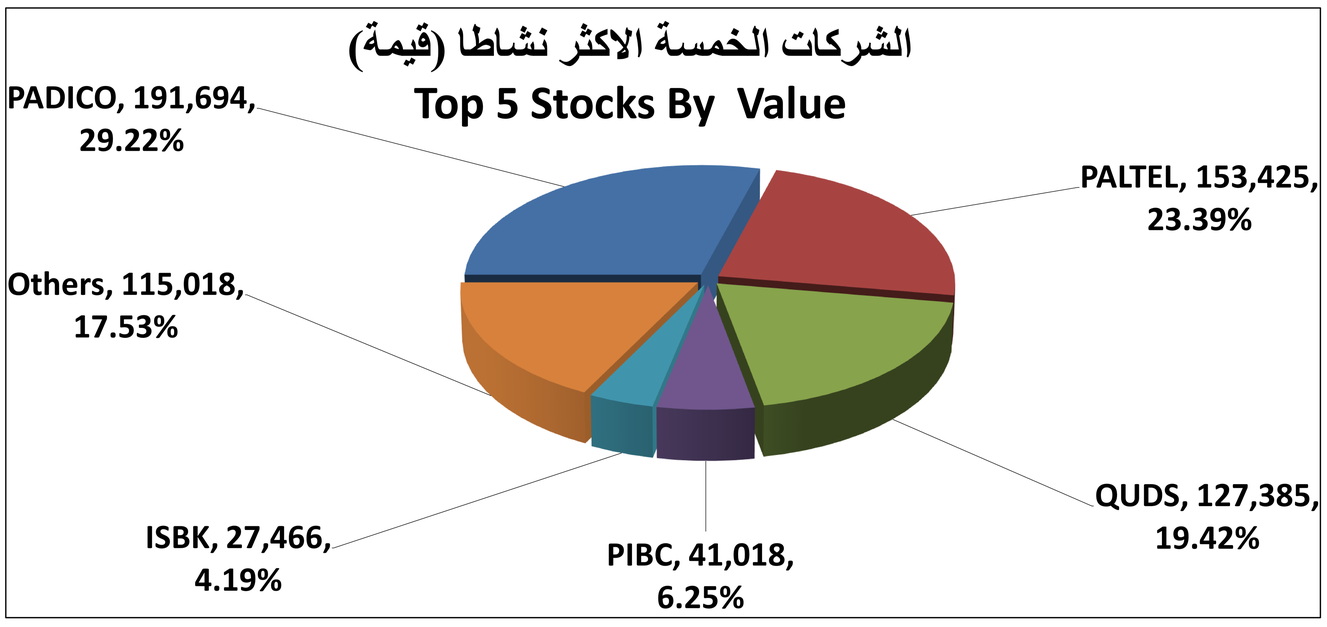

الرمز Symbol	اسم الشركة Company Name	العملة Currency	سعر الاغلاق Close Price	التغير Change	عدد الأسهم المتداولة Volume	قيمة الأسهم المتداولة Value (USD)	مكرر الربحية P/E	القيمة السوقية Market Cap. (USD)
PALTEL	Palestine Telecom	JOD	4.38	0.23%	25,016	153,425	8.17	813,141,613
BOP	Bank Of Palestine	USD	2.49	0.00%	6,102	15,133	9.22	498,000,000
PADICO	PADICO	USD	1.33	0.00%	146,153	191,694	66.98	332,500,000
WATANIYA	Wataniya Mobile	USD	0.90	2.27%	15,466	13,679	0.00	263,700,000
APIC	Arab palestinan investment	USD	2.30	0.00%	9,262	21,285	9.88	172,500,000
SANAD	Sanad Construction Rrs.	USD	2.16	0.00%	0	0	14.97	149,688,000
QUDS	Quds Bank	USD	1.91	1.60%	68,119	127,385	12.85	143,657,976
ISBK	Islamic Bank	USD	1.89	0.53%	14,775	27,466	9.62	139,860,000
TNB	National Bank	USD	1.73	-0.57%	2,222	3,861	14.10	129,750,000
AIB	Arab Islamic Bank	USD	1.61	0.63%	3,455	5,587	18.86	120,750,000

Top 10 Market Capitalization