UNITED المتحدة للأوراق المالية

تقرير التداول اليومي

Daily Report
التقرير اليومي

بورصة فلسطين

12/6/2018

الشركات المنخفضة Declining Stocks	الشركات المرتفعة Advanced Stocks	الشركات المتداولة Companies Traded	مؤشر القدس Al-Quds Index	عدد الصفقات Number of Trades	قيمة الأسهم المتداولة Value of Traded Shares (USD)	عدد الأسهم المتداولة Number of Traded Shares
5	4	17	▲ 543.10 (0.23%)	101	382,939	183,146

News and Disclosures

The overall Producer Price Index (PPI) for Palestine with its base month (December 2015 = 100) reached 101.62 in March 2018, as it decreased by 1.44% compared to February 2018. Producer Price Index for locally consumed products (December 2015 = 100) reached 101.89 in March 2018, which indicates a decrease by 1.59% compared to February 2018. Producer Price Index for local exported products (December 2015 = 100) reached 99.13 in March 2018, which indicates a decrease by 0.12% compared to February 2018.

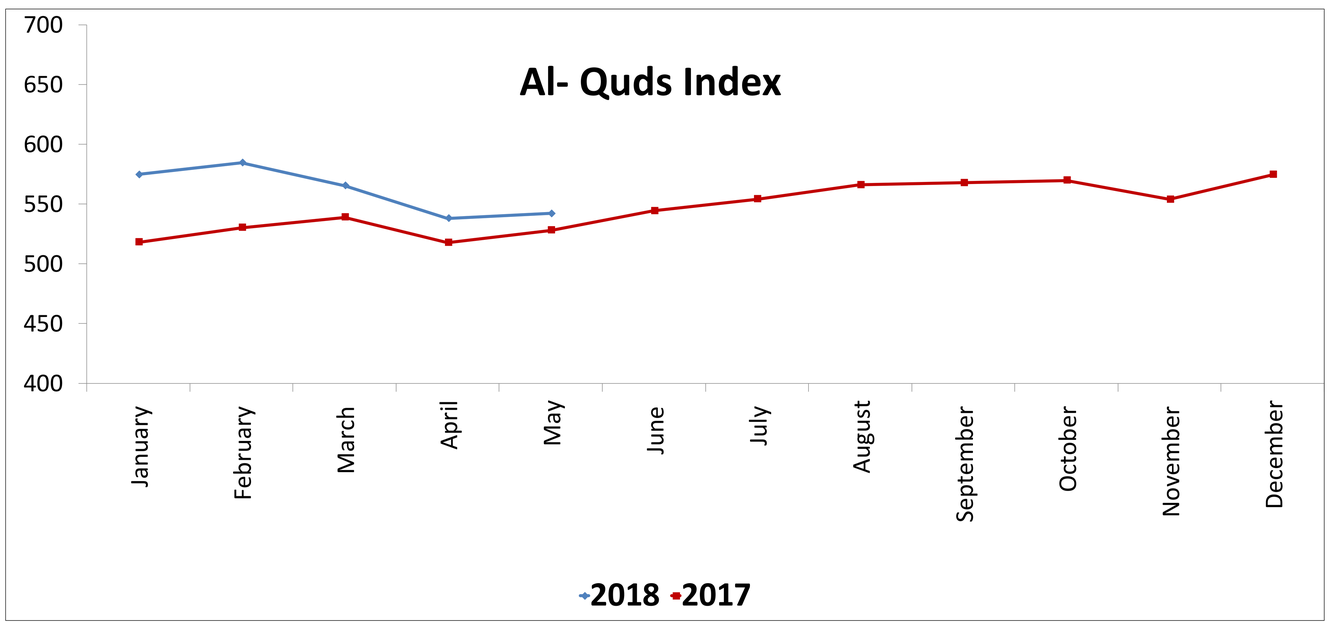

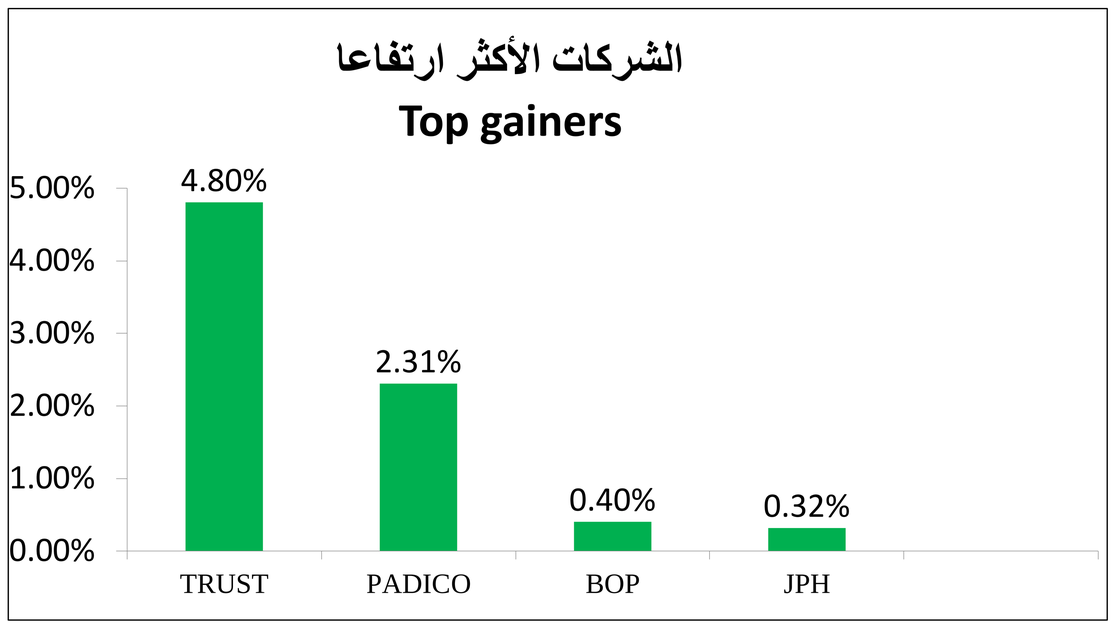

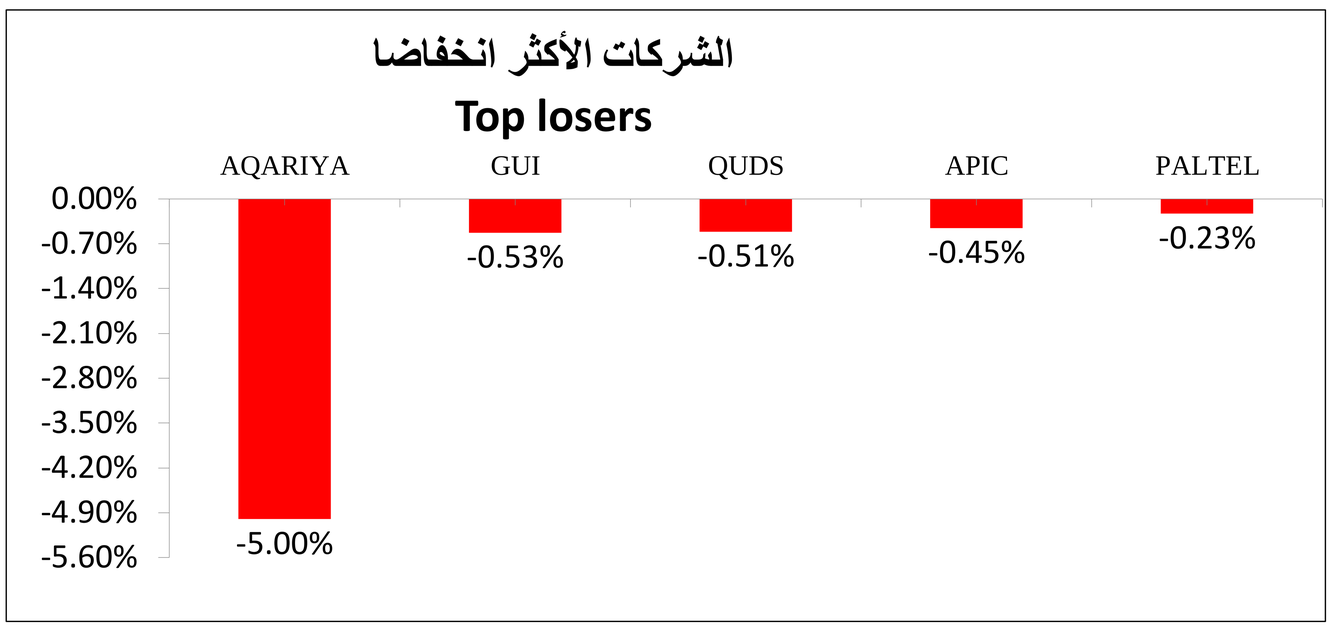

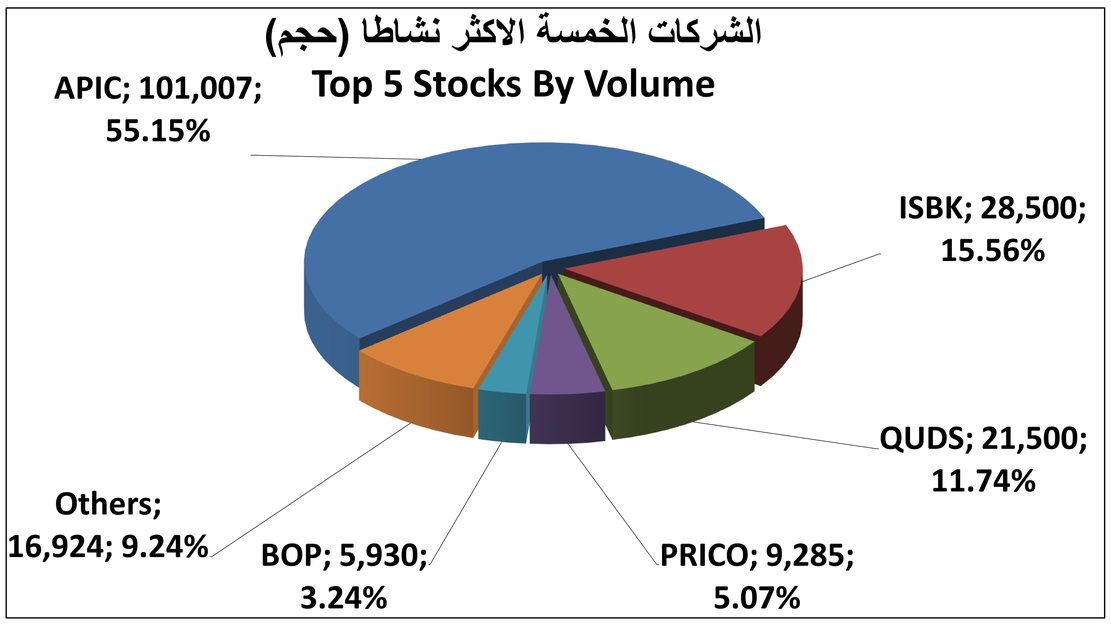

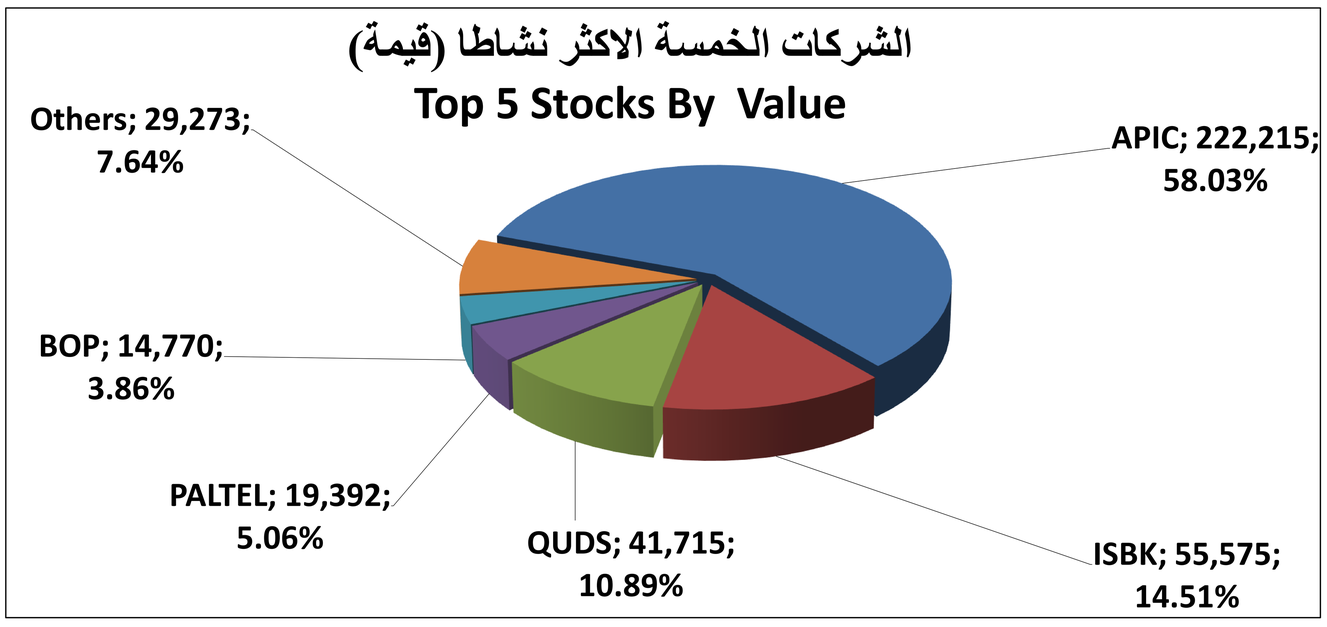

الرمز Symbol	اسم الشركة Company Name	العملة Currency	سعر الاغلاق Close Price	التغير Change	عدد الأسهم المتداولة Volume	قيمة الأسهم المتداولة Value (USD)	مكرر الربحية P/E	القيمة السوقية Market Cap. (USD)
PALTEL	Palestine Telecom	JOD	4.38	-0.23%	3,139	19,392	8.17	813,141,613
BOP	Bank Of Palestine	USD	2.50	0.40%	5,930	14,770	9.26	500,000,000
PADICO	PADICO	USD	1.33	2.31%	4,000	5,330	66.98	332,500,000
WATANIYA	Wataniya Mobile	USD	0.88	0.00%	958	843	0.00	254,164,564
SANAD	Sanad Construction Rrs.	USD	2.47	0.00%	0	0	17.12	171,171,000
APIC	Arab palestinan investment	USD	2.20	-0.45%	101,007	222,215	9.45	165,000,000
QUDS	Quds Bank	USD	1.95	-0.51%	21,500	41,715	13.12	146,666,520
ISBK	Islamic Bank	USD	1.95	0.00%	28,500	55,575	9.93	144,300,000
TNB	National Bank	USD	1.75	0.00%	1,266	2,216	14.26	131,250,000
AIB	Arab Islamic Bank	USD	1.53	0.00%	300	459	17.92	114,750,000

Top 10 Market Capitalization