UNITED المتحدة للأوراق المالية

# تقرير التداول اليومي

# Daily Report
التقرير اليومي

## بورصة فلسطين

## 10/9/2019

| الشركات المنخفضة Declining Stocks | الشركات المرتفعة Advanced Stocks | الشركات المتداولة Companies Traded | مؤشر القدس Al-Quds Index | عدد الصفقات Number of Trades | قيمة الأسهم المتداولة Value of Traded Shares (USD) | عدد الأسهم المتداولة Number of Traded Shares |
|---|---|---|---|---|---|---|
| 4 | 8 | 15 | 521.71(0.48%) | 71 | 155,234 | 119,520 |

## News and Disclosures

The overall Producer Price Index (PPI) for Palestine with its base year (2018 = 100) reached 101.13 in February 2019, as it increased by 1.06% compared to January 2019. Producer Price Index for locally consumed products (2018 = 100) reached 101.11 in February 2019, which indicates an increase of 1.09% compared to January 2019. Producer Price Index for local exported products (2018 = 100) reached 101.29 in February 2019, which indicates an increase of 0.77% compared to January 2019.

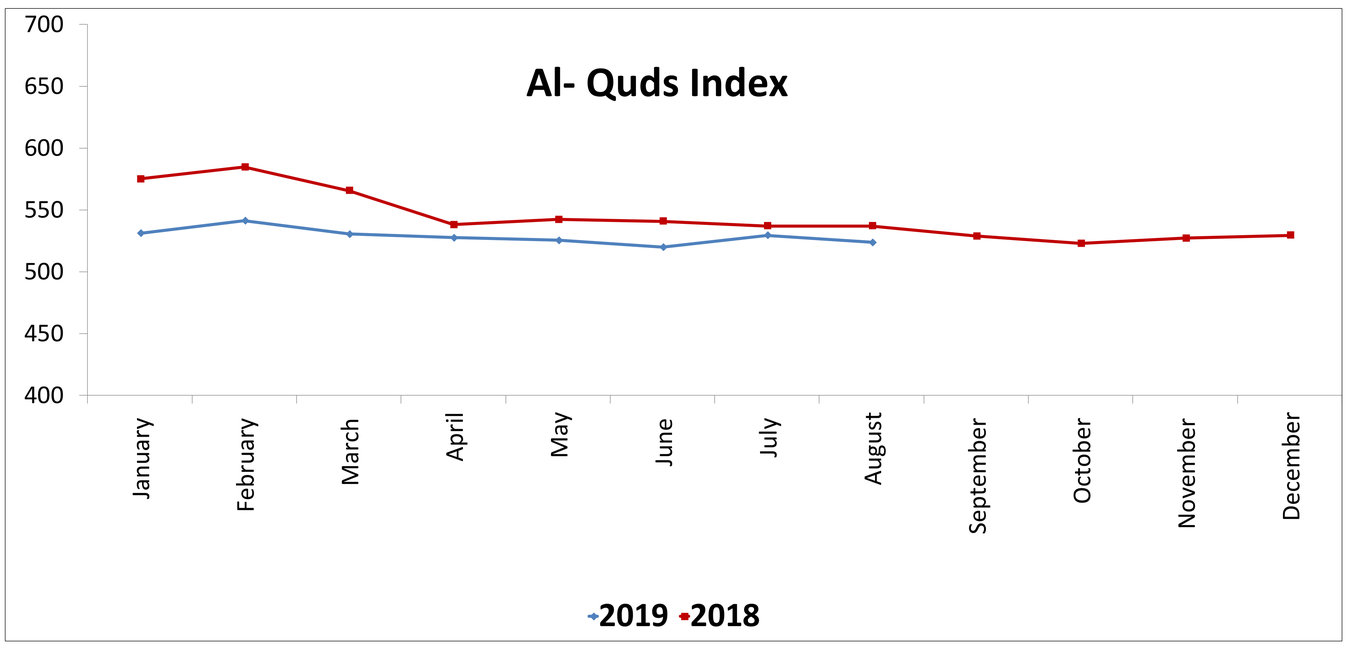


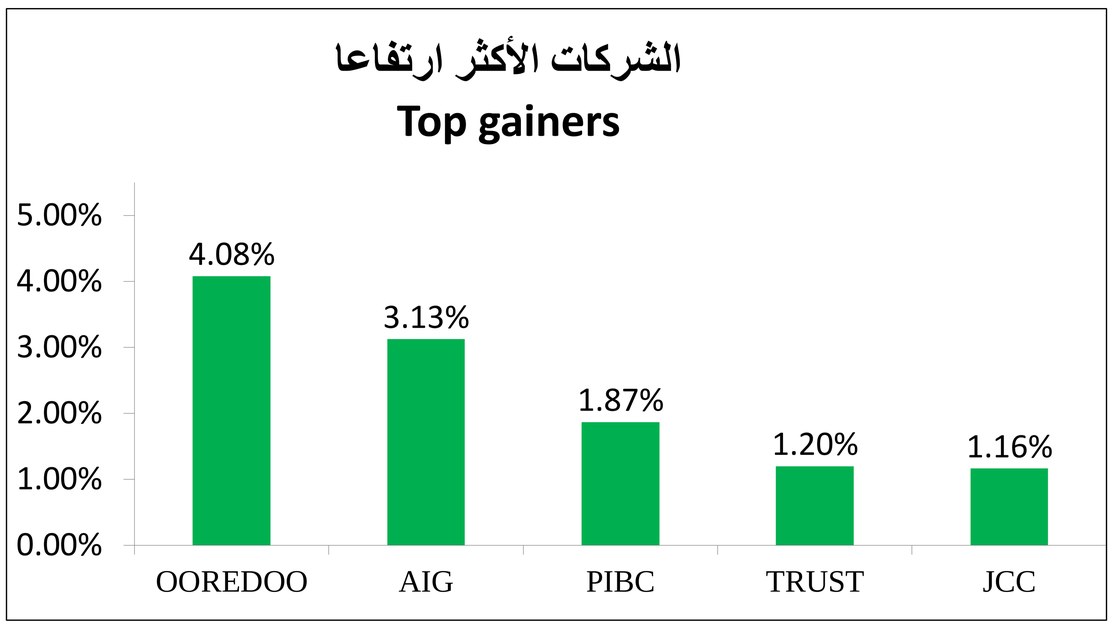


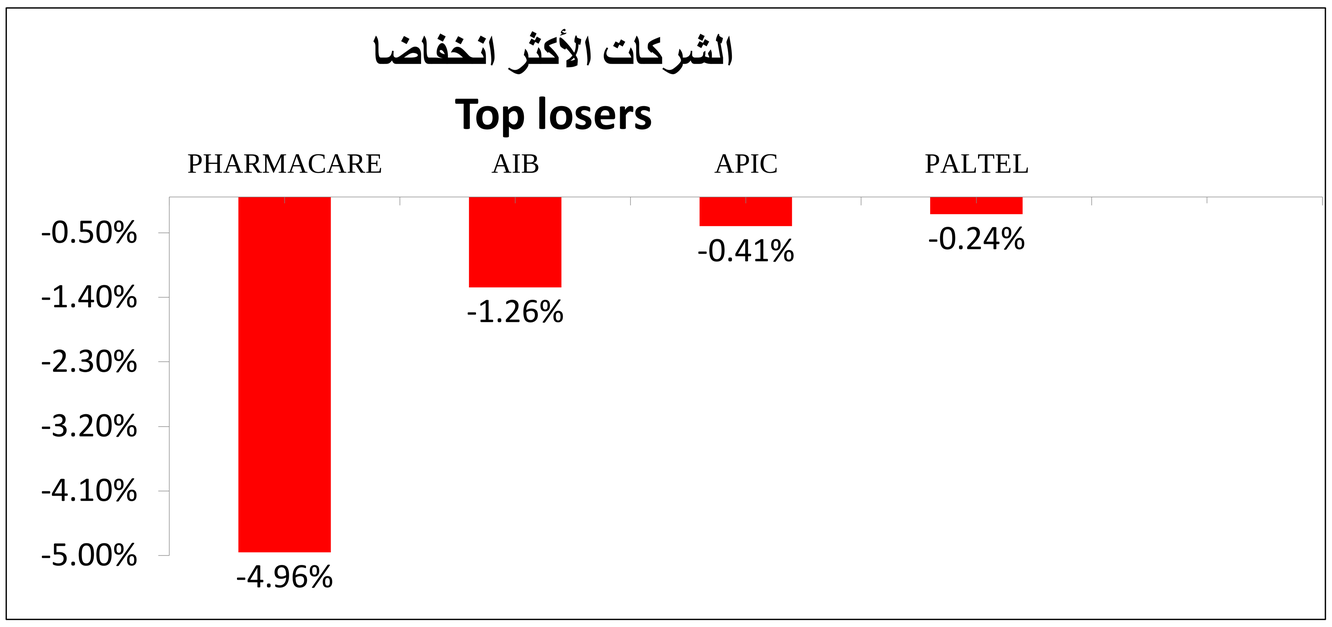


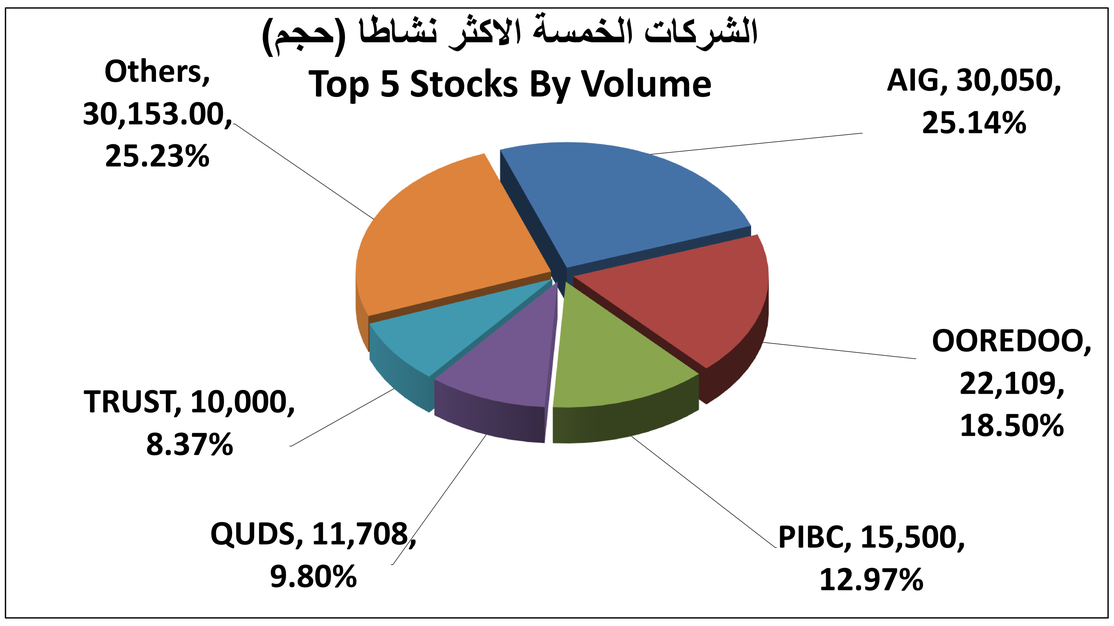


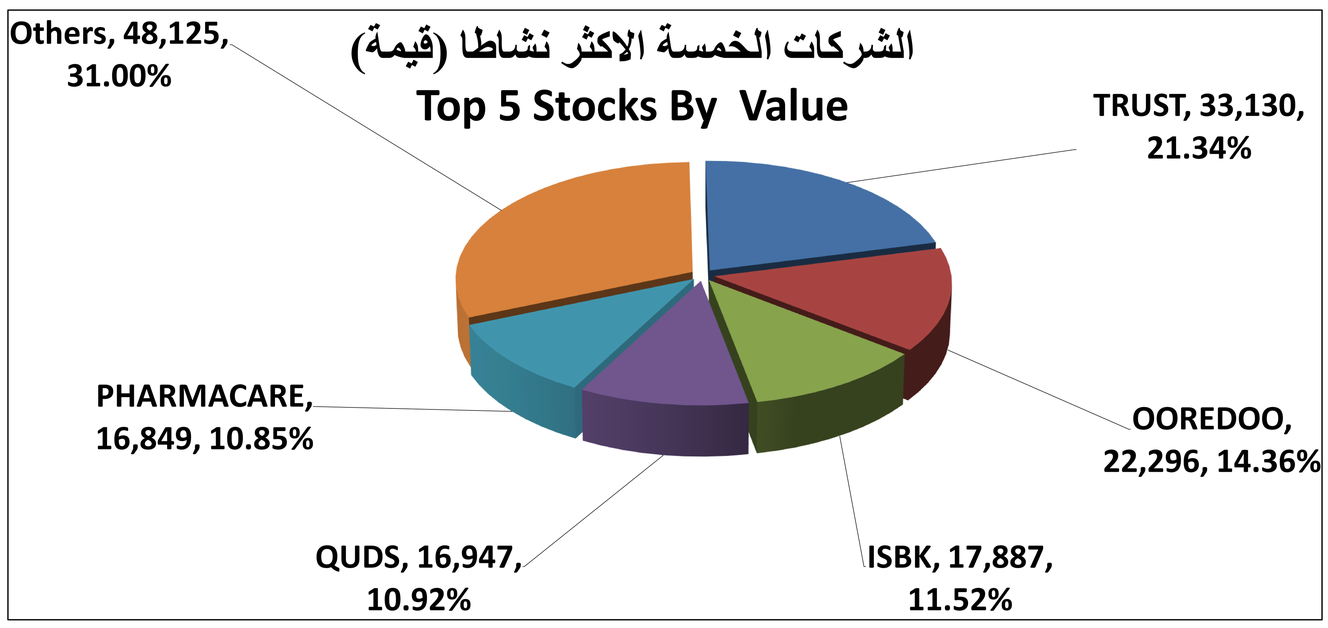


| الرمز Symbol | اسم الشركة Company Name | العملة Currency | سعر الاغلاق Close Price | التغير Change | عدد الأسهم المتداولة Volume | قيمة الأسهم المتداولة Value (USD) | مكرر الربحية P/E | القيمة السوقية Market Cap. (USD) |
|---|---|---|---|---|---|---|---|---|
| PALTEL | Palestine Telecom | JOD | 4.14 | -0.24% | 820 | 4,791 | 8.12 | 768,585,908 |
| BOP | Bank Of Palestine | USD | 2.08 | 0.00% | 0 | 0 | 7.84 | 424,320,000 |
| OOREDOO | OOREDOO | USD | 1.02 | 4.08% | 22,109 | 22,296 | - | 298,860,000 |
| PADICO | PADICO | USD | 1.17 | 0.00% | 8,550 | 9,843 | 18.82 | 292,500,000 |
| APIC | Arab palestinan investment | USD | 2.43 | -0.41% | 200 | 483 | 13.26 | 212,625,000 |
| SANAD | Sanad Construction | USD | 2.26 | 0.00% | 0 | 0 | - | 156,618,000 |
| ISBK | Palestine Islamic Bank | USD | 1.85 | 0.54% | 9,673 | 17,887 | 9.41 | 142,450,000 |
| AIB | Arab Islamk Bank | USD | 1.57 | -1.26% | 1,394 | 2,189 | 18.77 | 133,323,226 |
| QUDS | Quds Bank | USD | 1.47 | 0.00% | 11,708 | 16,947 | 11.43 | 132,553,943 |
| TNB | The National Bank | USD | 1.61 | 0.63% | 468 | 753 | 6.52 | 125,580,000 |

Top 10 Market Capitalization