UNITED المتحدة للأوراق المالية

تقرير التداول اليومي

Daily Report
التقرير اليومي

بورصة فلسطين

20/10/2019

الشركات المنخفضة Declining Stocks	الشركات المرتفعة Advanced Stocks	الشركات المتداولة Companies Traded	مؤشر القدس Al-Quds Index	عدد الصفقات Number of Trades	قيمة الأسهم المتداولة Value of Traded Shares (USD)	عدد الأسهم المتداولة Number of Traded Shares
1	9	16	520.19(0.54%)	71	370,183	171,823

News and Disclosures

The overall Producer Price Index (PPI) for Palestine with its base year (2018 = 100) reached 98.85 in August 2019, as it increased by 0.91% compared to July 2019. Producer Price Index for locally consumed products (2018 = 100) reached 98.83 in August 2019, which indicates an increase of 0.99% compared to July 2019. Producer Price Index for local exported products (2018 = 100) reached 98.85 in August 2019, which indicates a slight increase of 0.08% compared to July 2019.

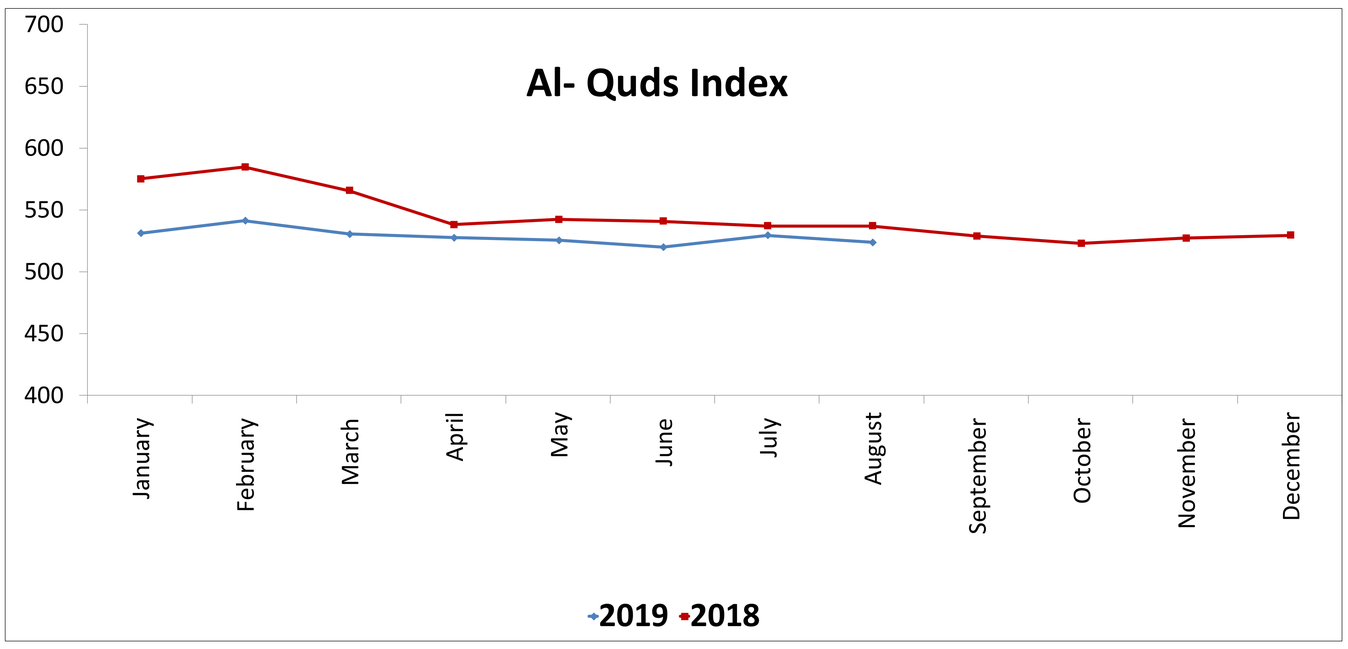

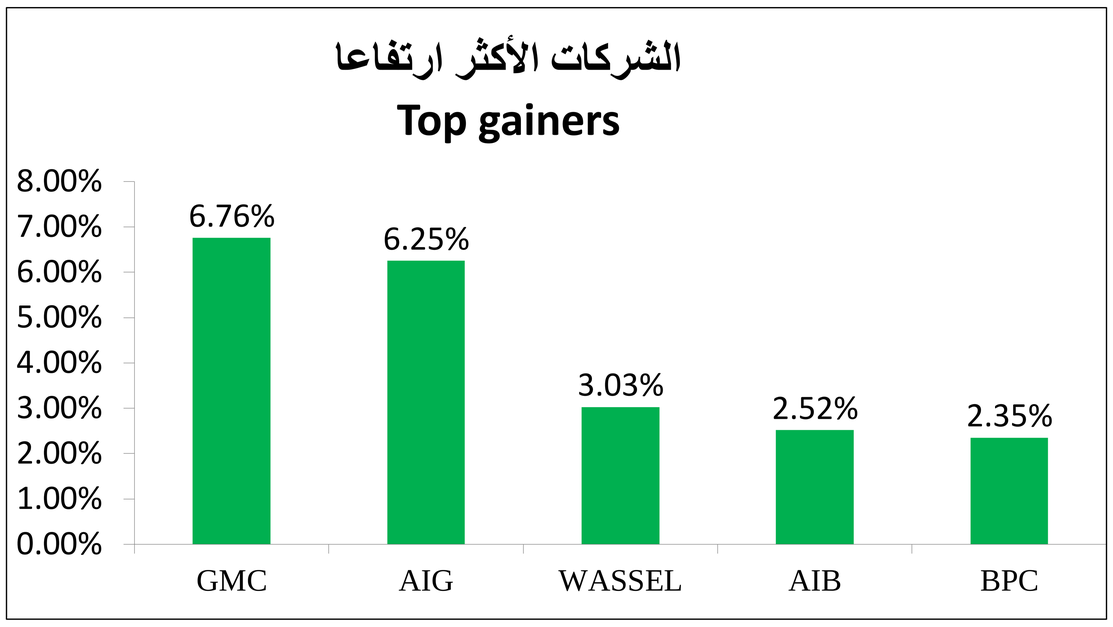

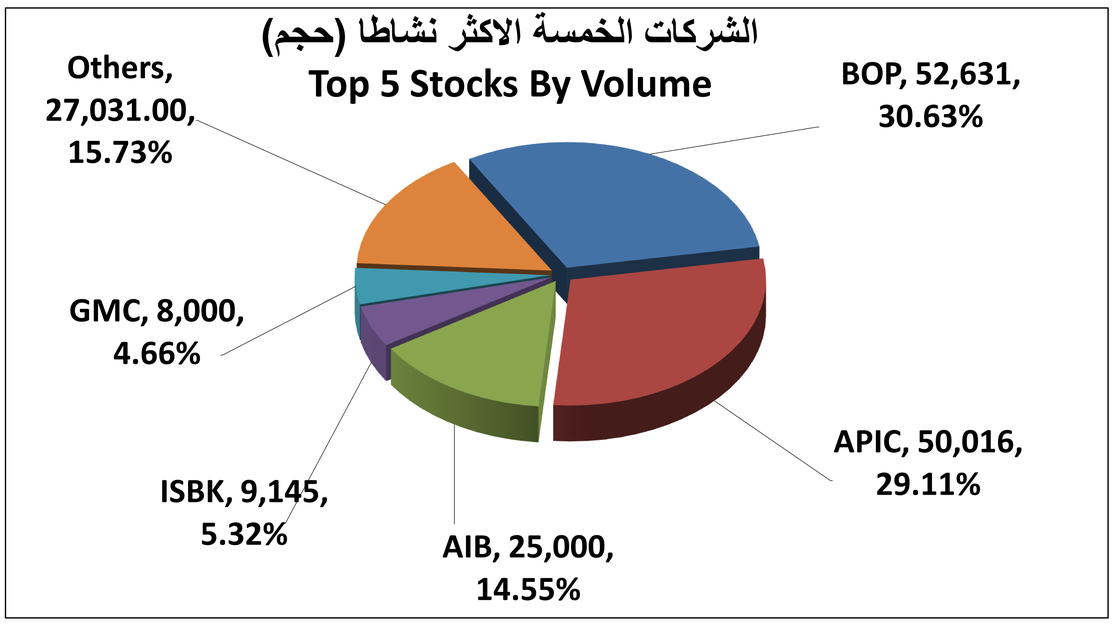



الرمز Symbol	اسم الشركة Company Name	العملة Currency	سعر الاغلاق Close Price	التغير Change	عدد الأسهم المتداولة Volume	قيمة الأسهم المتداولة Value (USD)	مكرر الربحية P/E	القيمة السوقية Market Cap. (USD)
PALTEL	Palestine Telecom	JOD	4.25	1.43%	4,574	27,242	8.48	789,007,273
BOP	Bank Of Palestine	USD	2.05	-0.49%	52,631	107,389	8.91	418,200,000
PADICO	PADICO	USD	1.14	0.00%	300	342	12.67	285,000,000
OOREDOO	OOREDOO	USD	0.94	0.00%	1,010	949	-	275,420,000
APIC	Arab palestinan investment	USD	2.42	0.00%	50,016	121,039	12.35	215,380,000
SANAD	Sanad Construction	USD	2.15	0.00%	0	0	-	148,995,000
ISBK	Palestine Islamic Bank	USD	1.83	0.00%	9,145	16,697	9.48	140,910,000
AIB	Arab Islamk Bank	USD	1.63	2.52%	25,000	40,750	15.52	138,418,381
QUDS	Quds Bank	USD	1.45	0.00%	0	0	9.60	130,750,488
TNB	The National Bank	USD	1.56	1.30%	427	666	13.45	121,680,000

Top 10 Market Capitalization