UNITED المتحدة للأوراق المالية

تقرير التداول اليومي

Daily Report
التقرير اليومي

بورصة فلسطين

19/3/2020

الشركات المنخفضة Declining Stocks	الشركات المرتفعة Advanced Stocks	الشركات المتداولة Companies Traded	مؤشر القدس Al-Quds Index	عدد الصفقات Number of Trades	قيمة الأسهم المتداولة Value of Traded Shares (USD)	عدد الأسهم المتداولة Number of Traded Shares
2	3	9	498.90 (0.07%)	85	406,175	230,695

News and Disclosures

The overall Producer Price Index (PPI) for Palestine with its base year (2018 = 100) reached 97.93 in January 2020, as it decreased by 0.39% compared to December 2019. Producer Price Index for locally consumed products (2018 = 100) reached 97.84 in January 2020, which indicates a decrease of 0.47% compared to December 2019. Producer Price Index for local exported products (2018 = 100) reached 98.71 in January 2020, which indicates an increase of 0.27% compared to December 2019.

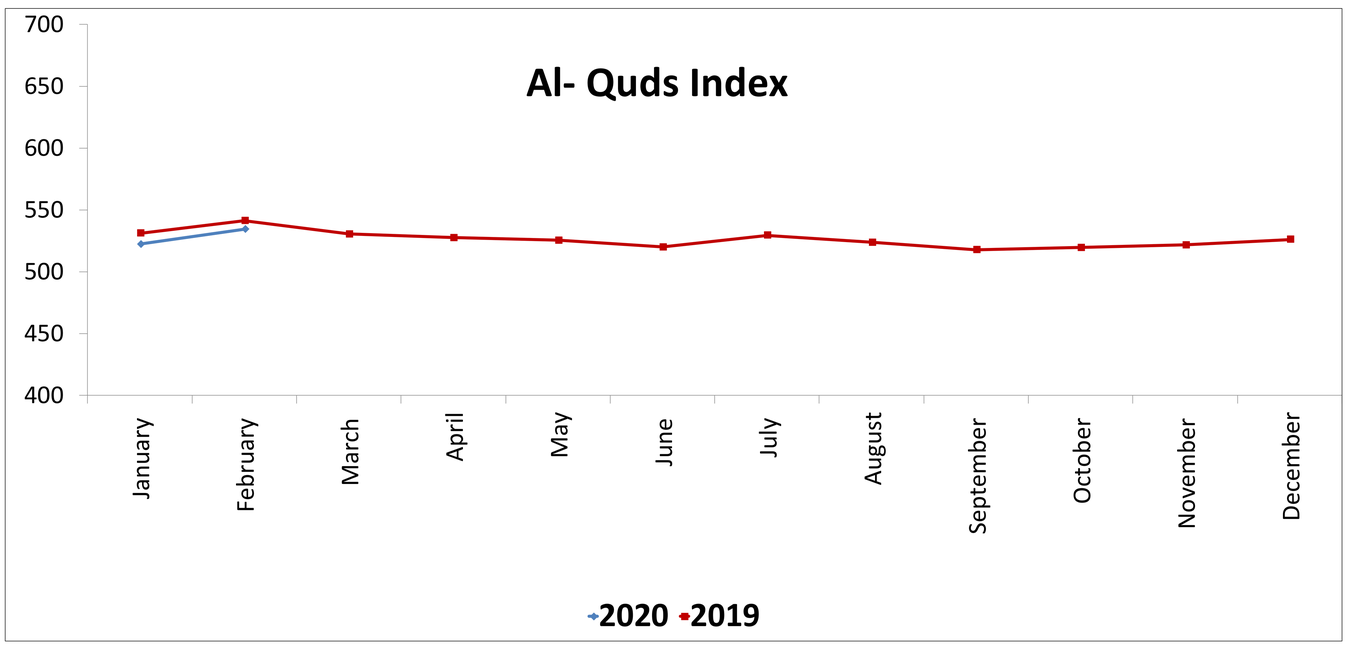

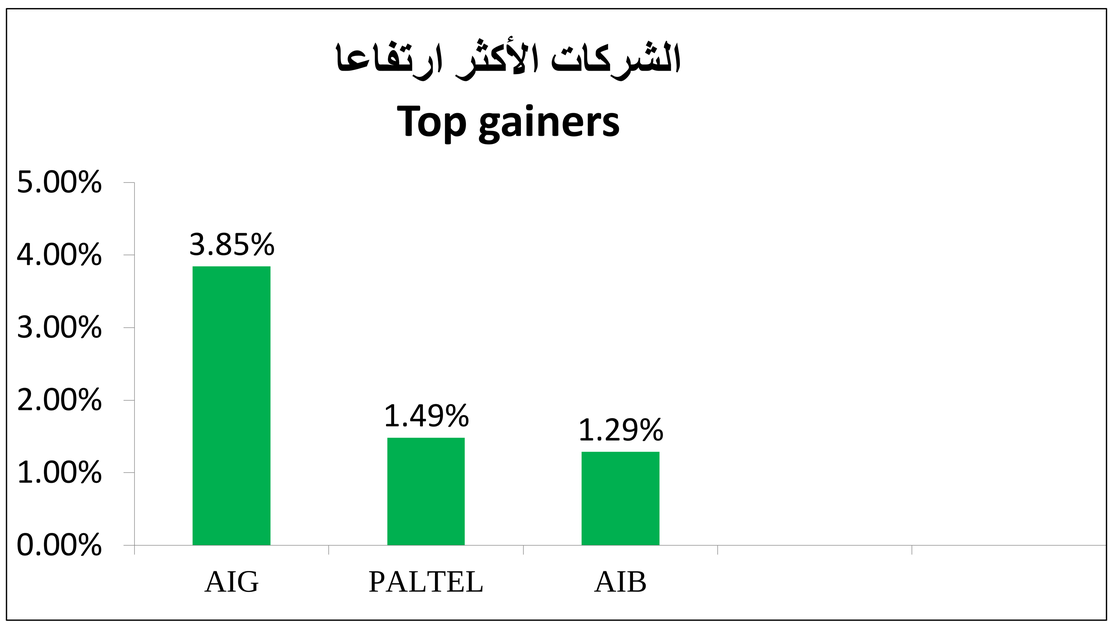

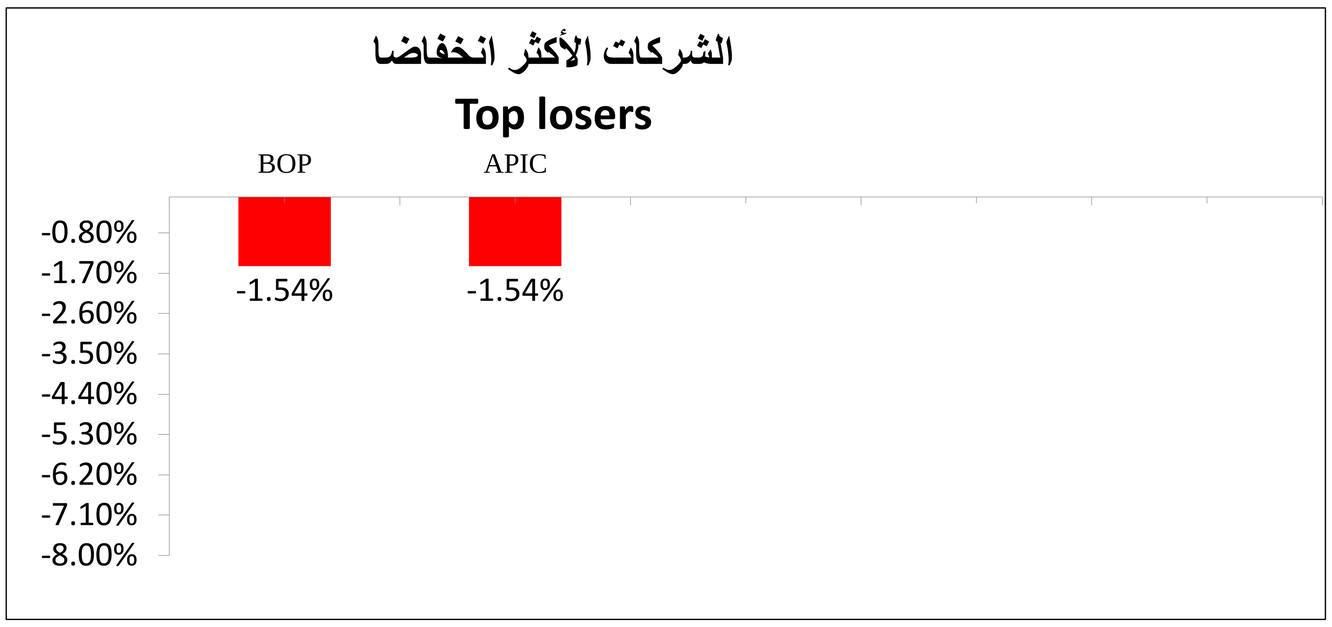

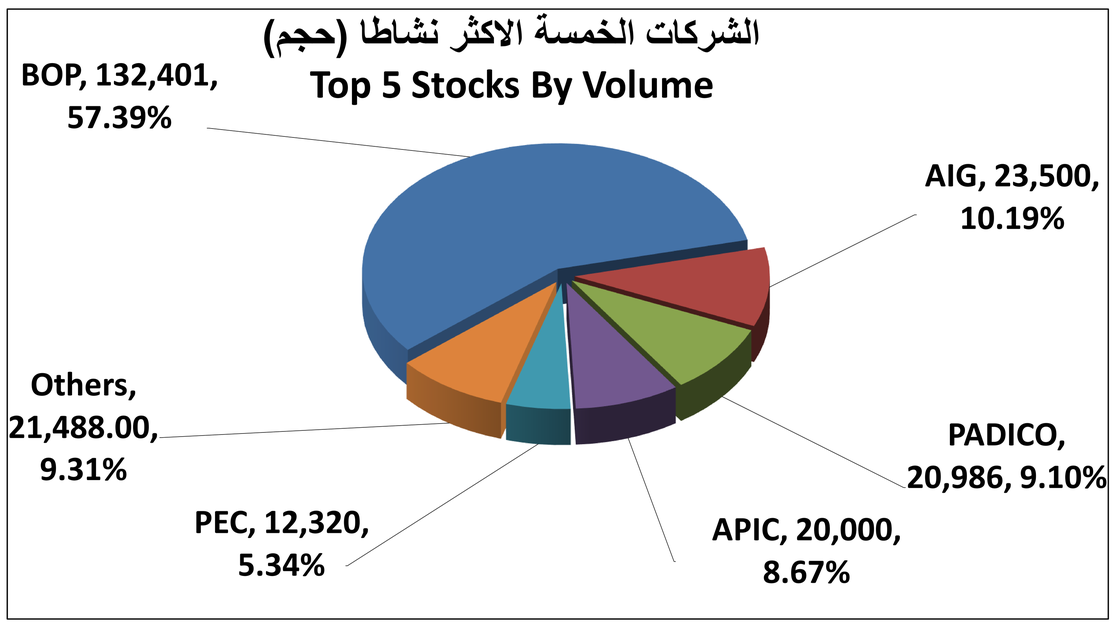

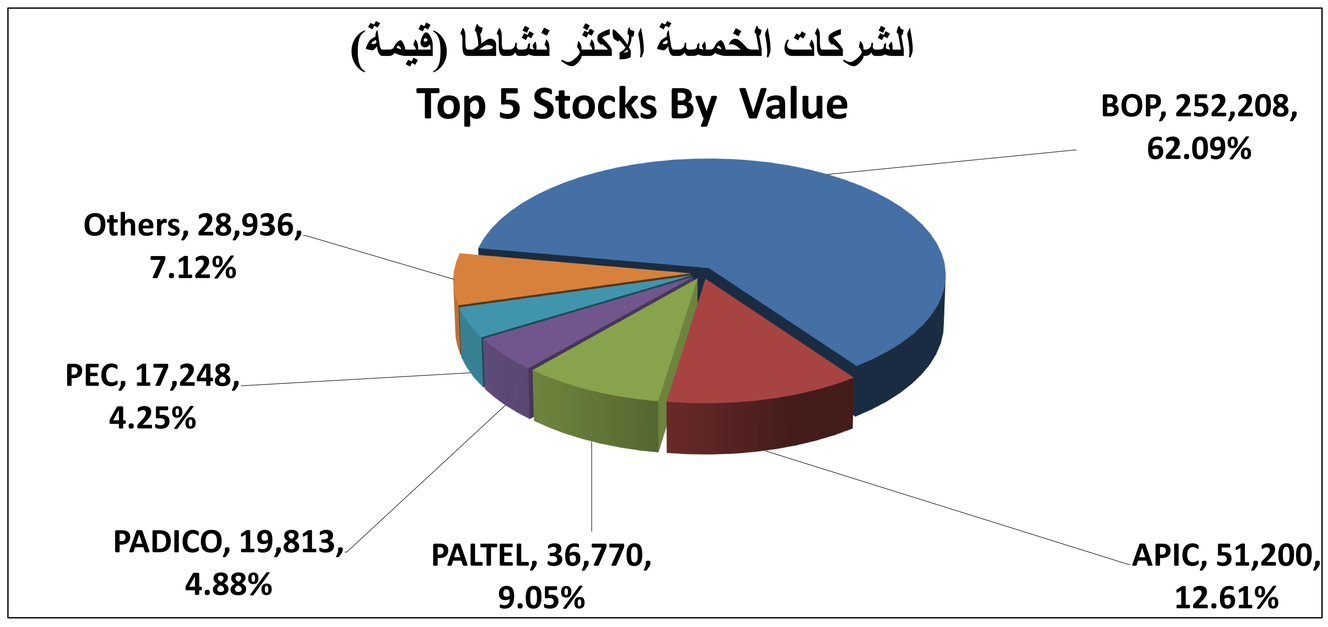

الرمز Symbol	اسم الشركة Company Name	العملة Currency	سعر الاغلاق Close Price	التغير Change	عدد الأسهم المتداولة Volume	قيمة الأسهم المتداولة Value (USD)	مكرر الربحية P/E	القيمة السوقية Market Cap. (USD)
PALTEL	Palestine Telecom	JOD	4.10	1.49%	6,492	36,770	8.44	761,160,085
BOP	Bank Of Palestine	USD	1.92	-1.54%	132,401	252,208	11.29	391,680,000
OOREDOO	OOREDOO	USD	0.84	0.00%	200	168	-	246,120,000
PADICO	PADICO	USD	0.94	0.00%	20,986	19,813	10.44	235,000,000
APIC	Arab palestinan investment	USD	2.56	-1.54%	20,000	51,200	12.49	227,840,000
TNB	The National Bank	USD	2.00	0.00%	0	0	20.00	156,000,000
SANAD	Sanad Construction	USD	2.15	0.00%	0	0	-	148,995,000
QUDS	Quds Bank	USD	1.50	0.00%	10,807	16,055	12.10	135,259,125
AIB	Arab Islamic Bank	USD	1.57	1.29%	3,989	6,368	14.81	133,323,226
ISBK	Palestine Islamic Bank	USD	1.61	0.00%	0	0	8.47	123,970,000

Top 10 Market Capitalization